Waters[™]

Applikationsbericht

Building a UNIFI Scientific Library for HRMS Screening Experiments

Lauren Mullin, Gareth E. Cleland, Kendon S. Graham, Dimple D. Shah, Jennifer A. Burgess

Waters Corporation



Abstract

The UNIFI Scientific Information System offers a streamlined approach for the management of data and

metadata associated with high-resolution accurate mass screening libraries.

Benefits

Using purchased standards for the compounds of interest, a comprehensive scientific library may be constructed by:

- · Acquiring low and high energy MS data using MS^E in a single injection.
- · Determining the theoretical mass, formulae, and structure of identified fragment ions.
- · Ensuring the accuracy of product ion identification by obtaining a MS/MS reference spectrum.
- Uploading all detection results, such as retention time and theoretical accurate mass product ions into the scientific library for future analyses.

Information from previous targeted screening experiments may also be of use, such as known MRM transitions for the compounds of interest.

Introduction

The acquisition of information-rich datasets collected using techniques such as MS^E is placing a demand on the content of the scientific libraries used to screen for a large number of compounds in complex matrices. Using more criteria with wider tolerances controls the number of false detects while ensuring that false negatives are not introduced in a high-resolution mass spectrometry (HRMS) screening experiment. In order to capture and manage the wealth of analytical information that can be gained from powerful chromatographic separations and HRMS, Waters has created the UNIFI Scientific Library.

Software functionality within UNIFI aids in the creation of a scientific library that contains all the critical detection criteria, such as retention time and the theoretical masses of fragment ions generated using structural information.

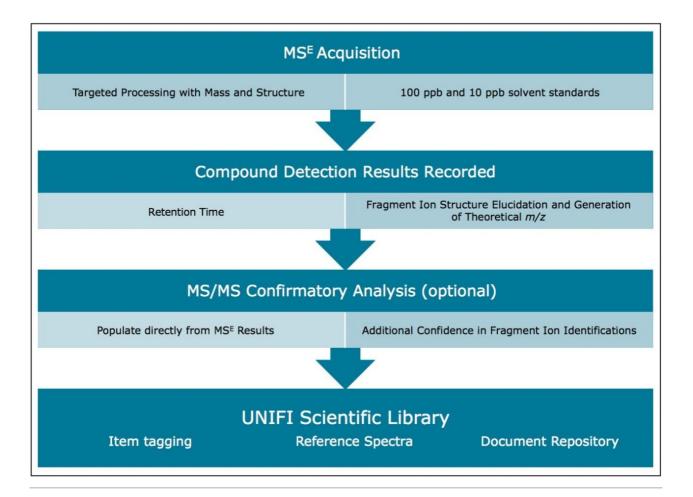
Here we demonstrate the ease with which a comprehensive scientific library can be built within UNIFI, considering two different scenarios:

1. Using purchased standards for the compounds of interest with no prior LC-MS knowledge about the compounds of interest.

 Using purchased standards for the compounds of interest with prior LC-MS knowledge in the form of MRM transitions.

For both scenarios the following four steps were taken to build the new scientific library, as described in the workflow shown in Schematic 1.

- MS^E Acquisition For Scenario 1 (above), the analysis is performed in positive and negative ion modes.
 For Scenario 2 (above), the analysis is performed in the same polarity mode as the MRM information.
- Identify the compound using accurate mass information and update the retention time in the library.
 Theoretical accurate masses for fragment ions can be generated using the Fragment Match algorithm in UNIFI.
- If dedicated MS/MS is desired, the Send to MS/MS function is deployed to automatically populate the MS/MS analysis method with the precursor ion information and retention time. Upon completion of the MS/MS acquisition, the MS/MS reference spectrum is available for library upload.
- Additional scientific library functionality can be used to provide further information. For example, items can be tagged with classification information, keywords, description, and reference information which can be uploaded to complete the repository.



Schematic 1. A streamlined approach to building a screening library for complex HRMS data using UNIFI Software.

The information stored in a scientific library is a powerful tool for ensuring confident identifications in future HRMS screening experiments. Once a compound is added to the library, relevant reference and classification information can be added within the software. Due to the emergence of novel pesticides, metabolites and other newly recognized contaminants, the ability to create additions to the existing scientific library is of great utility.

Experimental

UPLC conditions

LC system:	ACQUITY UPLC I-Class
Column:	ACQUITY UPLC BEH C ₁₈ 1.7 µm, 2.1 x 100 mm
Column temp.:	45 °C
Injection volume:	10 µL
Flow rate:	0.45 mL/min
Mobile phase A:	10 mM ammonium acetate (pH 5) in water
Mobile phase B:	10 mM ammonium acetate (pH 5) in methanol
Sample manager purge:	90/10 water/methanol
Sample manager wash:	50/50 water/methanol
Seal wash:	90/10 water/methanol

Gradient

Time (min)	Flow rate	%A	%В	Curve
	(mL/min)			
Initial	0.45	98	2	6
0.25	0.45	98	2	6
12.25	0.45	1	99	6
13.00	0.45	1	99	6

Flow rate (mL/min)	%A	%В	Curve
0.45	98	2	6
0.45	98	2	6
	(mL/min) 0.45	(mL/min) 0.45 98	(mL/min) 0.45 98 2

Table 1. UPLC method for the Pesticide Screening Application Solution.

MS conditions

MS system:	Xevo G2-S QTof
Ionization mode:	ESI + and -
Capillary voltage:	1 kV
Desolvation temp.:	550 °C
Desolvation gas flow:	1000 L/Hr
Source temp.:	120 °C
Reference mass:	Leucine enkephalin [M+H] ⁺ =556.2766
Acquisition range:	<i>m/z</i> 50 to 1200
Acquisition rate:	4 spectra/s
Low CE:	4 eV
High CE ramp:	10 to 45 eV

Results and Discussion

MS^E Acquisition of Standards

In order to include compound structures in the UNIFI Scientific Library, *.mol* files are required for each of the compounds of interest. These can be downloaded from ChemSpider(www.chemspider.com). An Excel spreadsheet containing the names of the compounds of interest, their molecular formulae, and the name of the corresponding .mol file were saved in the directory containing the .mol files. This spreadsheet was then imported into UNIFI as a scientific library container (ULC), to be used as the initial screening list, shown in Figure 1.

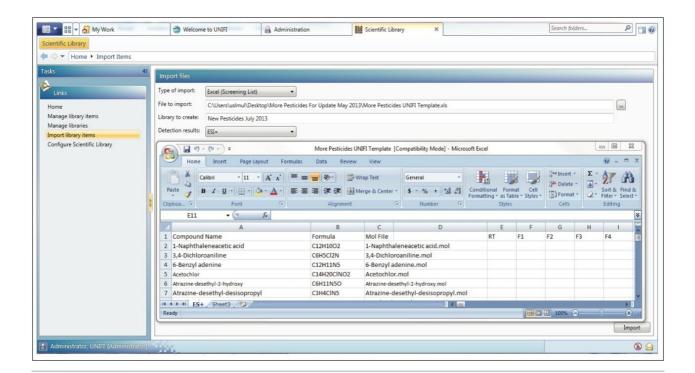
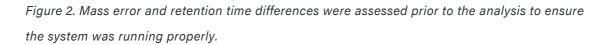


Figure 1. From Administration, select the Scientific Library tab, then the Import Library Items tab, and browse for the appropriate spreadsheet, formatted in the displayed layout. Importing will create the UNIFI Library Container (ULC) to be used for the analysis.

A new analysis method was created using the Accurate Mass MS^E Experiment type. The instrument settings of the Pesticide Screening Application Solution (PSAS) were used for this analysis. For QC purposes, the Pesticide Screening Mix (p/n 186006348) compounds were also added to the component list. Prior to analysis of the new compounds, a test injection of 10 ppb of the pesticide screening mix was performed. The mass error and observed retention times of the pesticide screening mix components were checked against the expected values, according to our QC requirements, to provide consistency in the library updates (Figure 2). This step ensures uniform results between new library entries and those created in the past, by different users, or on a different system.

60	mponent Summary 🔹						
	Component name 1	Formula	Identification status	Retention Time Error (min)	Expected RT (min)	Observed RT (min)	Mass error (ppm)
1		C4H10NO3PS	Identified	0.08	2.02	2.10	-0
2	Acephate		Identified	0.02	7.43	7.45	-0
2		C8H14CIN5			01.000 Sec.22		
	Atrazine-desethyl	C6H10CIN5	Identified	0.06	5.01	5.07	-0
4	Buprofezin	C16H23N3OS	Identified	0.05	10.68	10.73	-1
5	Chlortoluron	C10H13CIN2O	Identified	0.04	7.18	7.22	C
6	Cyanazine	C9H13CIN6	Identified	0.04	6.16	6.20	-0
7	Dicrotophos	C8H16NO5P	Identified	0.09	4.08	4.16	C
8	Diuron	C9H10Cl2N2O	Identified	0.03	7.61	7,63	(
9	Fenpropimorph	C20H33NO	Identified	0.08	11.52	11.60	-1
10	Hexazinone	C12H20N4O2	Identified	0.03	6.55	6.58	-0
11	Linuron	C9H10Cl2N2O2	Identified	0.00	8.25	8.24	-1
12	Methamidophos	C2H8NO2PS	Identified	0.07	1.54	1.61	C
13	Methomyl	C5H10N2O25	Identified	0.08	3.22	3.30	-0
14	Metobromuron	C9H11BrN2O2	Identified	0.02	7.26	7.27	C
15	Metolachlor	C15H22CINO2	Identified	0.02	9.23	9.24	C
16	Metoxuron	C10H13CIN2O2	Identified	0.05	5.62	5.66	C
17	Monolinuron	C9H11CIN2O2	Identified	0.00	6.93	6.93	C
18	Sebuthylazine	C9H16CIN5	Identified	-0.02	8.26	8.24	-0
19	Simazine	C7H12CIN5	Identified	0.03	6.40	6.43	C
20	Terbuthylazine	C9H16CIN5	Identified	0.02	8.46	8.47	-1



Standards of the new compounds in Milli-Q grade water were injected at two concentrations, 10 ppb and 100 ppb, to benchmark the sensitivity and response of each compound. For each of the standards injected, a target list of the .mol files for the compound(s) in that standard can be added directly to the sample list, as shown in Figure 3. For the pesticide Screening Mix, all of the compounds were added to the target list (first line, Figure 3 "20 targets specified"). Using a target list can be used as an alternative to the aforementioned Excel spreadsheet. Upon analysis, retention times were easily determined, based on identifications made using the exact mass, as can be seen for the rodenticide Coumachlor in Figure 4.

	Item name						
		Sample type	Sample position	Run time (min)	Injection volume (µL)	Replicates	Target Summary
	water	Blank	2:F,1	17.00	10.00	1	20 Targets specifie
	PSM 10 ppb	QC	2:F,2	17.00	10.00	а	20 Targets specifie
	Oxyfluorofen 10 ppb	Unknown	1:A,1	17.00	10.00	з	Oxyfluorofen
	Oxyfluorofen 100 ppb	Unknown	1:A,2	17.00	10.00	11	Oxyfluorofen
4	Quizalofop-p-ethyl 10 ppb	Unknown	1:A,3	17.00	10.00	3	Quizalofop-p-ethy
	Quizalofop-p-ethyl 100 ppb	Unknown	1:A,4	17.00	10.00	3	Quizalofop-p-ethy
	Imazosulfuron 10 ppb	Unknown	1:A,5	17.00	10.00		Imazasulfuron
	Imazosulfuron 100 ppb	Unknown	1:A,6	17.00	10.00	/=	Imazasulfuron
	6-Benzyl adenine 10 ppb	Unknown	1:A,7	17.00	10.00	/	6-Benzyl adenine
	6-Benzyl adenine 10 ppb	Unknown	1:A,8	17.00	10.00	/ :	6-Benzyl adenine
	Diniconazole 10 ppb	Unknown	1:8,1	17.00	10.00	/	Diniconazole
5	Diniconazole 100 ppb	Unknown	1:8,2	17.00	10.00/	/	Diniconazole
	DMSA 10 ppb	Unknown	1:8,3	17.00	10,00	3	DMSA
	DMSA 100 ppb	Unknown	1:8,4	17.00	10.00		DMSA
	Open						×
	G V More Resticio	les For Update I	May 2013	14	• Search More Pestic	cides For Up.	. P
	Organize 🔻 New folder				800	• 🔟	0
	J Music	A Nam	e		Date modified	Туре	*
	Pictures		vionoiinuron.moi	/	3/30/2013 10:43 A		
	Videos		Noviflumuron.mol	1.	11/15/2012 11:35		
	Administrator		Dxydemeton methyl	mol	5/29/2013 3:51 Pt		
	Computer		Dxydiazon.mol Dxyfluorofen.mol		5/29/2013 3:53 PI 5/29/2013 3:54 PI		
	Windows7_OS (C:)		aclobutrazole.mol		5/29/2013 3:55 PI		
	🕞 Data2 (D:)		aciobatiazole.moi baraoxon methyl.mo	1	7/22/2013 4:33 Pt		
	Data3 (E:)	D.	arathion methyl.mo		5/29/2013 3:58 Pt		
	DVD RW Drive (G:) Xev		arathion-ethyl.mol	() () () () () () () () () ()	5/29/2013 3:56 Pt		Contraction Contraction Inc.
	My Passport (I:)	(TT)	ethoxamid.mol		7/22/2013 4:34 PI		
	B Lenovo_Recovery (Q:)		henthoate.mol		5/29/2013 4:00 P!		
	world (\\fileshare) (Y:)		horate oxon.mol		5/29/2013 4:01 Pt		
	See Public (\\10.102.105.18	D) (horate.mol		5/29/2013 4:00 Pt		
	Network			m			•
	F1	: Oxyfluorofen	.mol		Mol Files (.mol)		-
	File name	. Oxyndororen					

Figure 3. Sample list with easily added .mol files of new pesticide standards, which are included for use in fragment ion structural elucidation during processing.



Figure 4. Coumachlor identified with accurate mass alone. Observed retention time was then added to the library. Blue icons in the high energy spectrum indicate an accurate mass product ion, automatically matched by the Fragment Match algorithm. Green area in the low energy spectrum highlight all adducts and their isotopes observed.

Product Ion Assignment

Continuing with the Coumachlor example, the Fragment Match results (Figure 5) were displayed by right clicking on the name of the identified compound and selecting Elucidate. The most ideal fragment ions to include in the scientific library were assigned based on their intensity and match scores. Common Fragment Match functionality was used to bring up an XIC of the proposed fragment mass, shown in Figure 6. The chromatogram provides more confidence in correct fragment ion assignment and also gives an indication of the selectivity of that particular fragment ion. If prior knowledge of MRM transitions for a specific compound is available, referring to those would offer additional data for fragment ion selection. Using this approach, theoretical fragment masses were determined and were used to populate the new library, either by adding to the Excel spreadsheet, or entering them directly into the UNIFI Scientific Library. Once the information for all

compounds was added, entries from the newly created scientific library were replaced in the original analysis and the data re-processed to ensure that all compounds were identified using the new library.

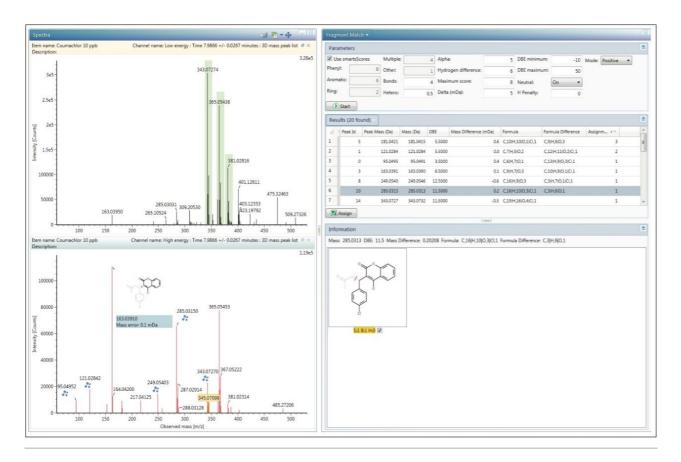


Figure 5. Fragment Match functionality is easy to use and comprehensive for determining product ions.



Figure 6. Using Common Fragment search, extracted ion chromatograms were generated for the selected product ion, while also searching for all compounds in the current analysis for the same retention time as the chosen product.

MS/MS Acquisition

As an additional means of confirmation of the selected fragment ions, MS/MS analysis can be performed on the standards following MS^E identification. In the past, separate MS/MS experiments had to be set up for each compound of interest, which was laborious and time consuming. UNIFI allows the user to directly import the compound information and detection results from the MS^E analysis by clicking Send to MS/MS. With a generic MS/MS method open, compound specific information from the MS^E analysis are sent to the MS/MS analysis by right clicking the identification, then select the Send To (Figure 7). As with the MS^E analysis, system performance was first verified using the Pesticide Screening Mix to ensure acceptable retention times and mass accuracies. From these acquisitions, MS/MS spectra of compounds can be added to the scientific library for future reference (Figure 8).

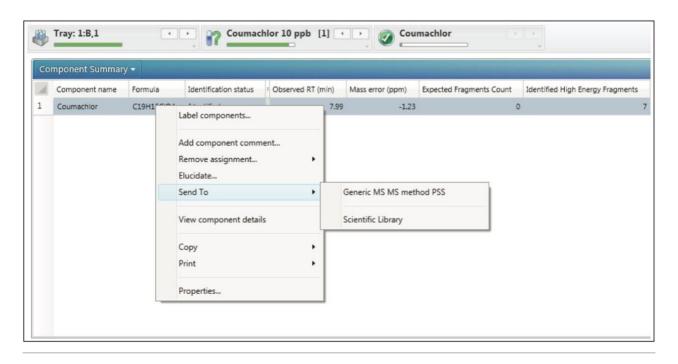


Figure 7. Sending compounds to MS/MS analysis is a time-saving measure that will import all of the targeted compounds with retention time in a given injection into the new analysis.

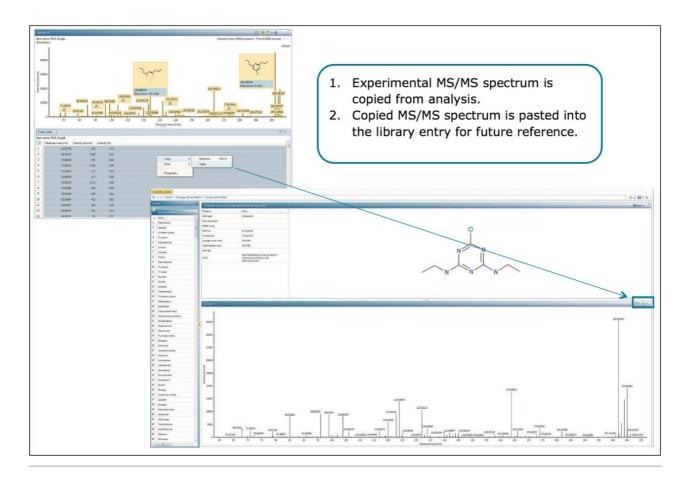


Figure 8. MS/MS spectrum for the compound Simazine saved in the scientific library for future reference.

Database Management and Tagging

In order to maximize the available information and facilitate future searches the UNIFI Scientific Library can associate user-definable tags, references, or other documents with library entries. In the example presented here, individual pesticides were tagged with their pesticide class and sub class, if available (Figure 9). References were added and categorized (Figure 10). Any edits can be made through the Manage Library Items section of the scientific library.

🔲 🚬 🔡 👻 🚮 My Work	SWelcome to UNIFI	🚑 Pesticide Screening Solut	Administration	Scientific Library	×		Search folders_	ρ 🗊 🖗
Scientific Library								
🔃 🔿 👻 Home 🔸 Manage Library It	tems 🔹 Library Item Editor							0 D 🖬 = 🖗
Results	Coumachlor [Current and Upo	lated Pesticides July 20131						🖓 Tools 👻 🚔
<u>م</u>		Value						
Search results (524 items (ound)	Item type	Compound			<u> </u>			
A Name	Item description	composite			00	\wedge		
1 Mephosfolan E	JUPAC name				4	T I		
2 Boscalid	Fomula	C19H15CiO4			0			
3 Chiorfenvinphos	Hil formula	C19H15CIO4				\sim		
4 Ruridone	Average molar mass	342.7730				Select Item Tags		8
5 Napropamide	Monoisotopic mass	342.0659				Create Modify Delete		
6 Linuran	Item tag					Create Modify Delete		*
7 Isoxaben	and only	15/C19H15CiO4/c1-11(21)10-15				E Biocide		
8 Fipronil	INCN	(12-6-8-13(20)9-7-12)17-18(22)				Breakdown product Mycotoxin		
9 Desmedipham	1000 M	14-4-2-3-5-16(14)24-19(17)23/ h2-9,15,22H,10H2,1H3			Ť	Pesticide		
10 Rurokypyr					d	Pesticide Acaricide		
11 Tri-allate					Ci	Algicide		
12 Dimefox				CHH3		Anthelmintic Antifeedant		
13 Dialifos	Detection results *					Bactericide		
14 Cycloate	Jonization technique Inter	nsity - Retention time (min) Detail type	Comment Fragmentation	ype Mass (m/z) Adduct		Bird repellent		
15 Tetraconazole	Detection result: Instrument r	nodel: , Instrument serial no: , Unknown, Cri	eated by administrator on Jul 1	8, 2013 (4 items)		Chemosterilant		
16 Thiofanox-sulfone	ESC+	7.590 msE	Unknown	343.07316 +H		Herbicide		
17 Metconazole	ESI+	7.990 mst	Contraction of the second	285.03130		 Herbicide safener Insect attractant 		10
18 Isoproturen	ESI+	7.990 msE	Unknown Unknown	163.03900		Insect repellent		
19 Cloquintocet-mexyl	ES:+	7.990 mst	Unknown	249.05460		Insecticide Mammal repellent		
20 Terbuthylazine-desethyl	EN+	7.990 MSE	Unknown	249.05460		Mating disrupter Metabolite		
21 Chlorthiophos						Miscellaneou		
22 Hexaffumuron						Molluscicide Menaticide		
23 Tebuthluron						Nitrification inhibitor		
24 Fluthlacet-methyl						 Plant activator Plant growth regulator 	r	
25 Benazolin						# 📝 Rodenticide		
26 Dichlorvos						Botanical rodentic Carbanilate roden		
27 Aldicarb sulfoxide						Coumarin rodenti		
28 Malaoxon						Inorganic rodentic	ide	
29 Vamidothion						Crganochlorine ro	denticide	
30 Carbetamide						Crganophosphore	us rodenticide	
31 Coumaphos						Pyrimidinamine ro Thiourea rodentic		
32 Dimoxystrobin						Unclassified roder		
33 Pyrimethanii								
34 Diuren +							OK	Cancel
* () *					C			1

Figure 9. Tagging of compounds, in this case Coumachlor, is a powerful way to organize library updates for future use. Other useful information such as CAS number, or other names for the compound can also be added here.

	I Welcome to UNIFI	🔔 Pesticide Screening Solut	Administration	Scientific Library	×		Search folders
Scientific Library							
💠 🔿 👻 🛛 Home 🕨 Manage Library I	Items + Library Item Editor						606
Results	Coumachlor (Current and	Updated Pesticides July 2013]					(antool
Search results (524 items (500)	Property	Value					
A Name	. Item type	Compound			0.	0	
1	Them description				\checkmark		
2 Boscalid	E JUPAC name						
3 Chiorfenvinphos	Formula	C19H15CiO4					
4 Fluridone	Hill formula	C19H15CiO4			YYY	$\gamma \sim$	
Napropamide	Average molar mass	342.7730				Select Item Tags	
5 Unuran	Monoisotopic mass	342.0659			'	Create Modify Delete	
lisoxaben	Item tag				í ì	Antiparasiticide	
Bipronii		15/C19H15C/O4/c1-11(21)10-15			ار ال	Biocide Breakdown product	
Desmedipham	HON	(12-6-8-13(20)9-7-12)17-18(22) 14-4-2-3-5-16(14)24-19(17)23/			\checkmark	Mycotoxin	
0 Pluroxypyr		h2-9,15,22H,10H2,1H3				Pesticide	
1 Tri-allate					Ċ	Acaricide	
2 Dimefox				(396)		Algicide	
3 Dialifos	Detection results -			CARAD		Antifeedant	
4 Cycloate						Bactericide	
cionale	Ionization technique	Intensity Retention time (min) Detail type	Comment Fragmentation ty	pe Mass (m/z) Adduct		E Bird repellent	
5 Tetraconatole				2212			
	Detection result: Instrume	ent model: , Instrument serial no: , Unknown, C d from Excel	reated by administrator on Jul 18	2013 (4 items)		Chemosterilant	
5 Thiofanox-sulfone	Detection result: Instrume Imported ESI+	ent model: , Instrument serial no: , Unknown, C d from Excel 7.990 msE	reated by administrator on Jul 18 Unknown	2013 (4 items) 343.07316 +H		Chemosterilant Fungicide Herbicide	
Thiofenox-sulfone Metconazole	Importer	d from Excel		CALCULATE		Chemosterilant Fungicide Herbicide Herbicide safener Insect attractant	
Thiofenox-sulfone Metconazole Isoproturon	ES-	d from Excel 7.990 msE	Unknown	343.07316 +H		Chemosterilant Chemosterilant Fungicide Fungicide Fungicide Fungicide Fungicide Fungicide Fungicide safener	
Thiofanox-sulfone Metconazole Isoproturon Cloquintocet-mexyl	ESI+	d from Excel 7.990 msE 7.990 msE	Unknown Unknown	343.07316 +H 285.03130		Chemosterilant Fungicide Herbicide Herbicide Herbicide safener Insect atractant Insect repellent Mammal repellent	
Thiofanox-sulfone Metconasole Isoproturon Cioquintocet-mexyl Terbuthylazine-desethyl	ES2+ ES2+ ES2+ ES2+	7.990 msE 7.990 msE 7.990 msE 7.990 msE	Unknown Unknown Unknown	343.07316 +H 285.03130 163.03900		Chemosterilant Fungicide Herbicide safener Insect attractant Insect repellent Marmal repellent Mating disrupter Metabolite	
Thiofenox-sulfone Metonazole Soproturion Cloquintocet-menyl Terbuthylacine-desethyl Chiorthiophos	ES2+ ES2+ ES2+ ES2+	7.990 msE 7.990 msE 7.990 msE 7.990 msE	Unknown Unknown Unknown	343.07316 +H 285.03130 163.03900		Chemisterilant Fungicide Herbicide Herbicide Insect atractant Insect atractant Insect atractant Insect atractant Manmal repellent Manmal repellent Mating disrupter Metabolite Mating Sanyater	
5 Thiofenox-sufone 7 Metconacole 8 Isoprofurion 9 Circoulinocet-mexi/ 9 Terbuthylabine-desethyl 1 Chiothiophos 2 Hexaflumuron	ES2+ ES2+ ES2+ ES2+	7.990 msE 7.990 msE 7.990 msE 7.990 msE	Unknown Unknown Unknown	343.07316 +H 285.03130 163.03900		Chemosteriant Chemosteriant Fungicide Herbicide Herbicid	
Tholenon-sulfone Metconacole Soproturon Copurtonet-messi Copurtoret-messi Terbuthyacine-desethyl Collorthiophos Headmundon Terbuthyacine Terbuthyacine	ES2+ ES2+ ES2+ ES2+	7.990 msE 7.990 msE 7.990 msE 7.990 msE	Unknown Unknown Unknown	343.07316 +H 285.03130 163.03900		Chemosteriant Françuide Herbicide Herbicide Saferer Insect attractant Insect repellent Mating disupter Mating disupter Matelolite Maclaneou Miscelaneou	
5 Tholenon-sulfone 7 Metomasole 3 Isoportuna 4 Coquintosch-megn 4 Pelouthysalne-desethyl 5 Headimundon 4 Peublacet-methyl	ES2+ ES2+ ES2+ ES2+	7.990 msE 7.990 msE 7.990 msE 7.990 msE	Unknown Unknown Unknown	343.07316 +H 285.03130 163.03900		Chemosteriant Chemosteriant Fungicide Herbicide saferer Insuct attractant Insuct attractant Insuct attractant Insucticide Mammal regelent Matabolite Matabolite Mollacicide Nollacicide No	
5 Thiofenor-sulfone Meto-asole 3 Caportune Cooluntocet-mexi 1 Tebutyache-desethyl 2 ChichTiophos 3 Tebutyache-desethyl 4 ReadLmuton 3 Tebuthuon 4 Ruthacet-methyl 8 Benazole	ES2+ ES2+ ES2+ ES2+	7.990 msE 7.990 msE 7.990 msE 7.990 msE	Unknown Unknown Unknown	343.07316 +H 285.03130 163.03900		Chemisteriant Chemisteriant Chemisteriant Funglicide Herbicide saferer Disct attractant Dis	
Tholenox-sulane Metonasole Japosturon Coourinoct-menyi Debutynabin-desethyl Ohorthophos Heasturnuron Heasturnuron Benazoli Benazoli Dothonnos	ES2+ ES2+ ES2+ ES2+	7.990 msE 7.990 msE 7.990 msE 7.990 msE	Unknown Unknown Unknown	343.07316 +H 285.03130 163.03900		Chemisteriant Chemisteriant Chemisteriant Funglicide Herbiside Her	ide
Thiofenox-sulane Metocosole Japrofuran Columinoscie-mergi Terbuthysaine-desethyl Cherthiophos Headruminon Tetuthylen Pathiaset-methyl Electric Electric Detrinonsi Alcicarb sufanide	ES2+ ES2+ ES2+ ES2+	7.990 msE 7.990 msE 7.990 msE 7.990 msE	Unknown Unknown Unknown	343.07316 +H 285.03130 163.03900		Chemisteriant Chemisteriant Chemisteriant Funglicide Herbiolds Her	ide le ide
Tholenou-sulfone Metonasole Saporturon Saporturon Cooluntocet-mesyl Cooluntocet-mesyl Terbutynache-desethyl Chlomhophos Pautonet Publiket-methyl Benazolin Publiket-methyl Benazolin Adicasb sufficiel Mataion	ES2+ ES2+ ES2+ ES2+	7.990 msE 7.990 msE 7.990 msE 7.990 msE	Unknown Unknown Unknown	343.07316 +H 285.03130 163.03900		Chemisteriant Chemisteriant Chemisteriant Finglicite Herbicide Her	ide le ide
Tholenon-sultone Metonasole Saporturon Coquintoct-menyi Torbutynasine-desethyl Onierhiophos Heasturnuron Heasturnuron Berusolin Potholnon Pothological Berusolin Semasolin Matoson Matoson Vamidobian	ES2+ ES2+ ES2+ ES2+	7.990 msE 7.990 msE 7.990 msE 7.990 msE	Unknown Unknown Unknown	343.07316 +H 285.03130 163.03900		Chemisteriant Ch	ide le e enticide enticide
HickInnesulane Metonasie Metonasie Sopolumo Coulintocet-menyl Coulintocet-menyl Teubritynasre-desettryl Teubritynasre-desettryl Metariumunon Teubritynasre-desettryl Hurbitacet-methyl Berasin Duchinense Metariani Metariani Metariani Materiani	ES2+ ES2+ ES2+ ES2+	7.990 msE 7.990 msE 7.990 msE 7.990 msE	Unknown Unknown Unknown	343.07316 +H 285.03130 163.03900		Chemisteriant Ch	ide le enticide enticide rodenticide
Thiofsnor-sulfone Metonasole Soporturn Coourtocet-meayl Coourtocet-meayl Terbutynache-desethyl Orismitiophos Headumucin Terbutynache-desethyl Headumucin Terbutynache-desethyl Resultantion Terbutynache-desethyl Antorno Terbutynache-desethyl Antorno Antorno <td>ES2+ ES2+ ES2+ ES2+</td> <td>7.990 msE 7.990 msE 7.990 msE 7.990 msE</td> <td>Unknown Unknown Unknown</td> <td>343.07316 +H 285.03130 163.03900</td> <td></td> <td>Chemisteriant Chemisteriant Ch</td> <td>ide e enticide rodenticide enticide s</td>	ES2+ ES2+ ES2+ ES2+	7.990 msE 7.990 msE 7.990 msE 7.990 msE	Unknown Unknown Unknown	343.07316 +H 285.03130 163.03900		Chemisteriant Ch	ide e enticide rodenticide enticide s
6 Thicknon-sultone 7 Metonascie 8 Jappratunon 6 Coultrotoct-menyl 0 Torbutynalkro-desethyl 1 Chienthioghos 1 Chienthioghos 3 Torbuthionn 4 Publiader.methyl 5 Benacinis 6 Dethinion 7 Aldicta buffoxide 8 Malacson 9 Vamidathion 10 Cumptopol 11 Cumaghopol	ES2+ ES2+ ES2+ ES2+	7.990 msE 7.990 msE 7.990 msE 7.990 msE	Unknown Unknown Unknown	343.07316 +H 285.03130 163.03900		Chemisteriant Chemisteriant Chemisteriant Funglicide Herbicid Herbicide Herbicide Herbicide Herbicide Herbicide Mammal regelient Matabolite Metabolite Nematicide Nem	ide e enticide rodenticide enticide s
6 Theferina-sultone 7 Metomascie 8 Saposturon 9 Debutinación 10 Columitoria (enterna) 11 Ohiomitophos 12 Debutinación 13 Techniturion 14 Ruthidechnethyl 15 Benación 16 Debutinación 17 Aldocta sufficióne 18 Massecion 19 Vanidachiadhian 10 Christianicia 10 Cataminicia 11 Columoptioni	ES2+ ES2+ ES2+ ES2+	7.990 msE 7.990 msE 7.990 msE 7.990 msE	Unknown Unknown Unknown	343.07316 +H 285.03130 163.03900		Chemisteriant Ch	ide e enticide rodenticide enticide s

Figure 10. Literature references are easily assigned to compounds; other documentation can also be added here and categorized via the drop-down menu.

Conclusion

- The UNIFI Scientific Information System offers a streamlined approach for the management of data and metadata associated with high-resolution accurate mass screening libraries.
- Functionalities within the UNIFI Elucidation Toolset provide an efficient and reliable way to determine fragment ion masses, structures, and formulae.
- The ACQUITY UPLC I-Class System with Xevo G2-S QTof is a powerful solution for HRMS screening of a wide variety of compounds, providing more information and increased confidence from using accurate mass of both molecular ions and their fragments, along with retention times, isotope patterns, and adduct information.
- · UNIFI provides an unparalleled platform for the compilation of valuable experimental and theoretical

information for use in future screening analyses in a wide range of matrices.

Featured Products

ACQUITY UPLC I-Class PLUS System <https://www.waters.com/134613317> UNIFI Scientific Information System <https://www.waters.com/134801648> Pesticide Screening Application Solution with UNIFI <https://www.waters.com/134682906>

720004927, January 2014

©2019 Waters Corporation. All Rights Reserved.